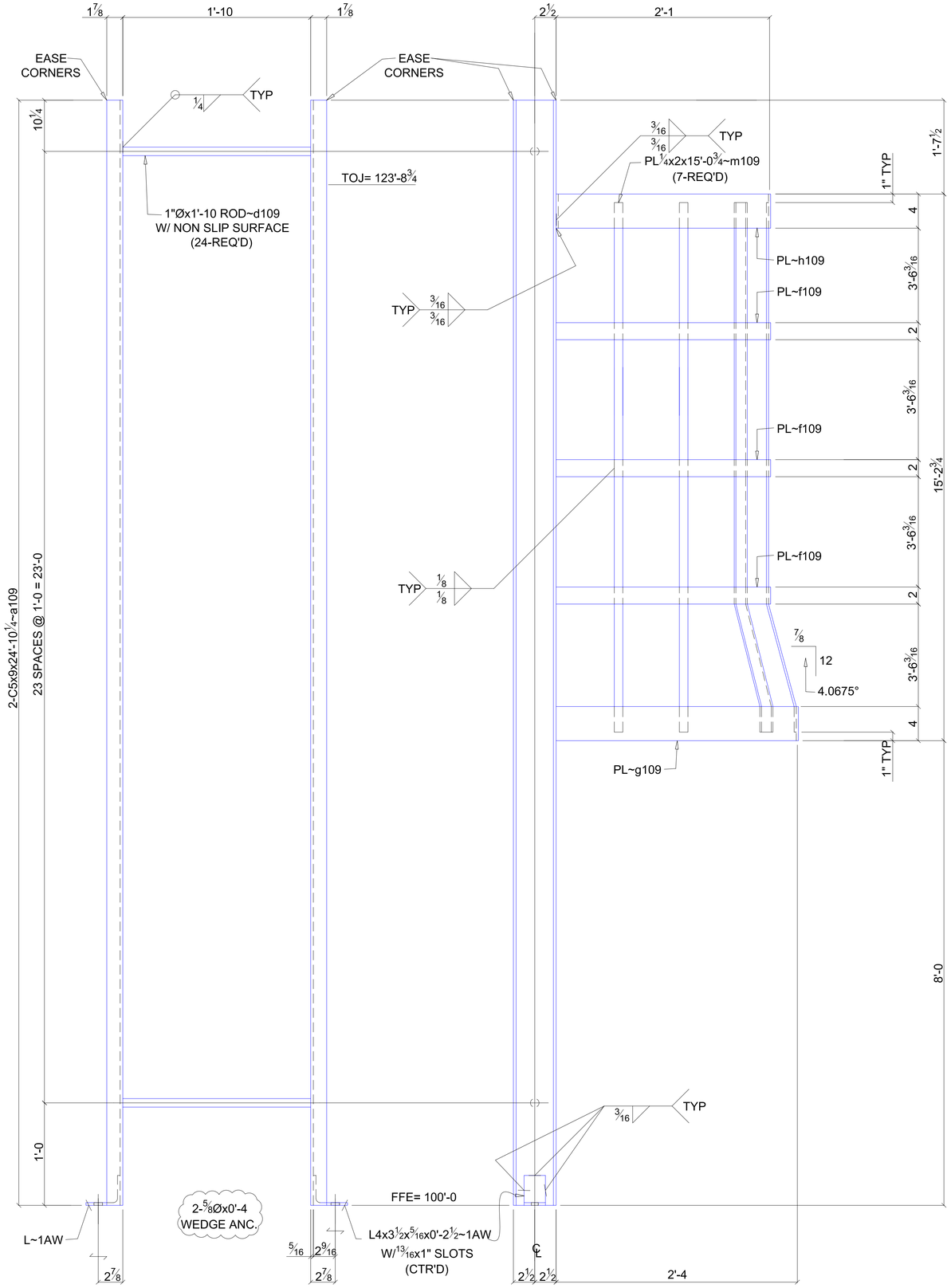

ONE-LADDER-A109
(REF: A6.2-06)

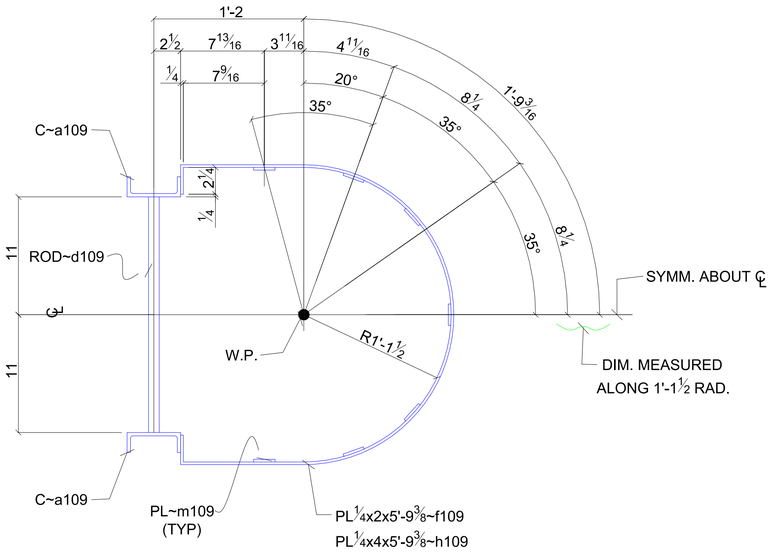

DETAIL OF PL~f109
(3-REQ'D)
DETAIL OF PL~h109
(ONE-REQ'D)
AS NOTED

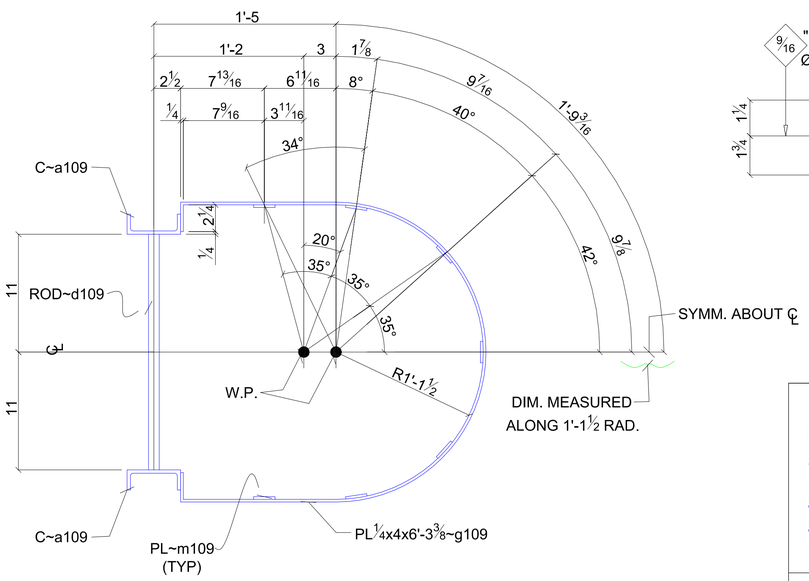

DETAIL OF PL~g109

(2-⅝Ø WEDGE ANCx0'-4) (CAGE LADDER)

BILL OF MATERIAL

NO. PCS.	PC. MARK	NO. PCS.	SHAPE - DESCRIPTION	FT.	IN.	TEMP. MARK	REMARKS
ONE	A109	ONE	LADDER				
		2	C5x9	24	10¼	a109	
		24	RB 1	1	10	d109	
		3	PL¼x2	5	9⅜	f109	SPC
		ONE	PL¼x4	6	3⅜	g109	SPC
		ONE	PL¼x4	5	9⅜	h109	SPC
		7	PL¼x2	15	0¾	m109	SPC
		2	L4x3½x5/16	0	2½	1aw	
2	B109	2	PL¼x6	0	10½		SPC
6	D109	6	PL¼x3	0	11		PC

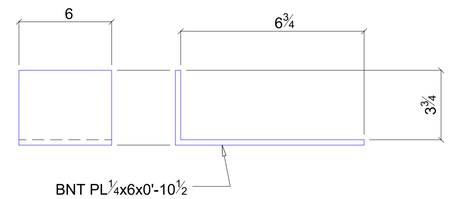

2-SUPPORT BRACKETS-B109

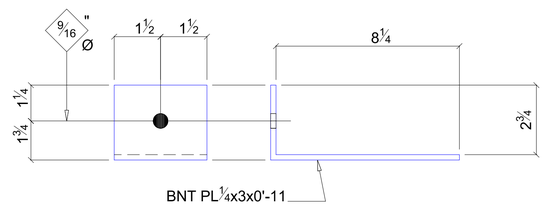

6-SUPPORT BRACKETS-D109

ALL HOLES	NOTED	U.N.
EDGE DIST.	NOTED	U.N.
ALL STEEL	A36	U.N.
ALL WELDS	E70xxLH	U.N.
SURFACE PREP.	STD	U.N.
SHOP PAINT	1-S/C GRAY OXIDE	U.N.

CONTRACT NO.

JOB:	DRAWN BY:	CHECKED BY:
LOCATION:		
CONTRACTOR:	CODE	DRAWING NUMBER